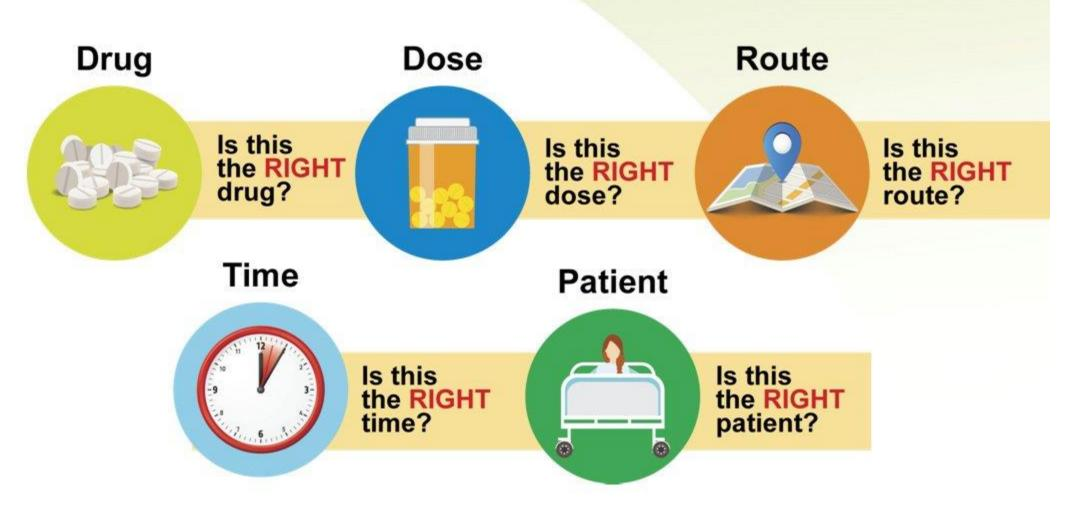


Drug Administration

(6 rights)

"The Five Rights"





Medication Checks + The 5 Rights

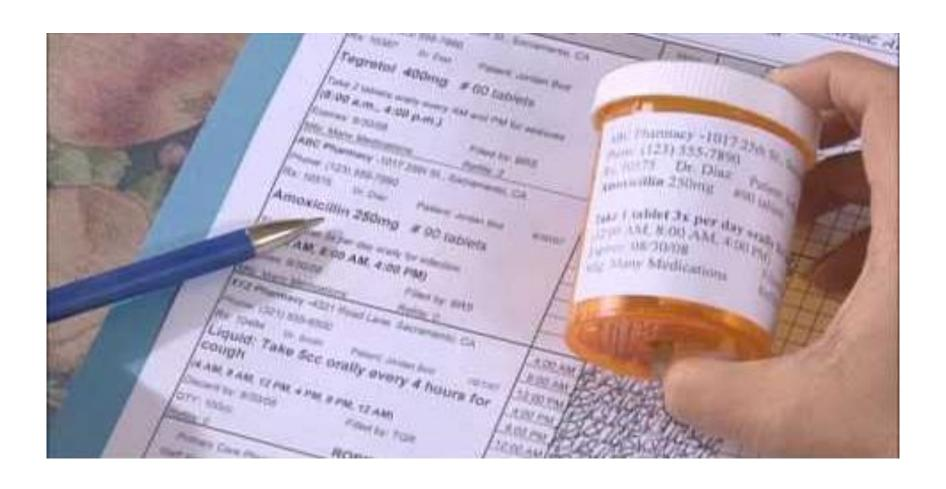
Check the medication:

- 1. Look over MAR
- Compare MAR with medication stock while pulling meds
- Compare med to MAR after pulling the med out
- Compare med to MAR after popping med into med cup

The 5 Rights

- Right Patient
- Right Medication
- 3. Right Dose
- 4. Right Route
- 5. Right Time

NursingSOS



Model Dialog: Drug Administration

Dialog

GREETINGS and ASKING FOR HELP

Nurse 1 : Good morning, Linda.

Nurse 2 : Good morning, Tom.

Nurse 1 : Can you help me?

Nurse 2 : Sure. What can I do for you?

Nurse 1 : I'm going to administer this medication to Mr. William Jamison. I

need your help.

Nurse 2 : Okay. Let's begin.

RIGHT PATIENT: Name, bed number, ID band/bracelet, date of birth



Nurse 1	: Let's start with the name. The name is
	William Jamison in Bed 2. ID bracelet is
	005012.

Nurse 2	: Patient's name, William Jamison, Bed 2 a		
	ID bracelet 005012. Ok. Confirmed.		

Nurse 1 : Good. His date of birth is July 10, 1965.

Nurse 2 : William Jamison's date of birth is July 10, 1965. Correct.

Nurse 1 : Let's look at the medication order. Does it match the patient's ID?

Nurse 2 : Let me check. Yes. The medication order matches the patient's ID.

Nurse 1 : Good. Let's continue.

RIGHT MEDICATION: Drug name/label



Nurse 1: The drug name is paracetamol.

Nurse 2 : Yes. It's paracetamol.

P-A-R-A-C-E-T-A-M-O-L.

Nurse 1 : Paracetamol. Confirmed. Let's check the

medication order. Does it match the

drug?

Nurse 2: Here is the medication order and here is

the drug. They match.

RIGHT DOSE: Dose



Nurse 1: Next, let's check the dose. The dose is 500 mg.

Nurse 2 : The label on the drug says 500 mg.

Nurse 1: Now, let's check the medication order. It says

500 mg.

Nurse 2 : So, they match.

RIGHT TIME: Time schedule and frequency

Nurse 1: The paracetamol should be administered three times a day, after meal. Can you check with the label?

Nurse 2 : The label says three times a day after meal. Checked.

Nurse 1: Let's check the medication order. Okay, three times a day after meal. Confirmed.



RIGHT ROUTE: Oral, topical, parenteral, rectal



Nurse 1 : Next, we will check the route.

Nurse 2 : According to the medication order, it should

be administered per oral.

Nurse 1 : Okay. Checked.

RIGHT DOCUMENTATION

Nurse 1: We have completed the preparation. I will sign here. Now, it's your

turn. Can you sign there?

Nurse 2 : Okay. I will sign here. There you go.

CLOSING

Nurse 1 : Thank you, Linda. Appreciate your help.

Nurse 2 : You're welcome. It's my pleasure.



Use the following information to make a dialog

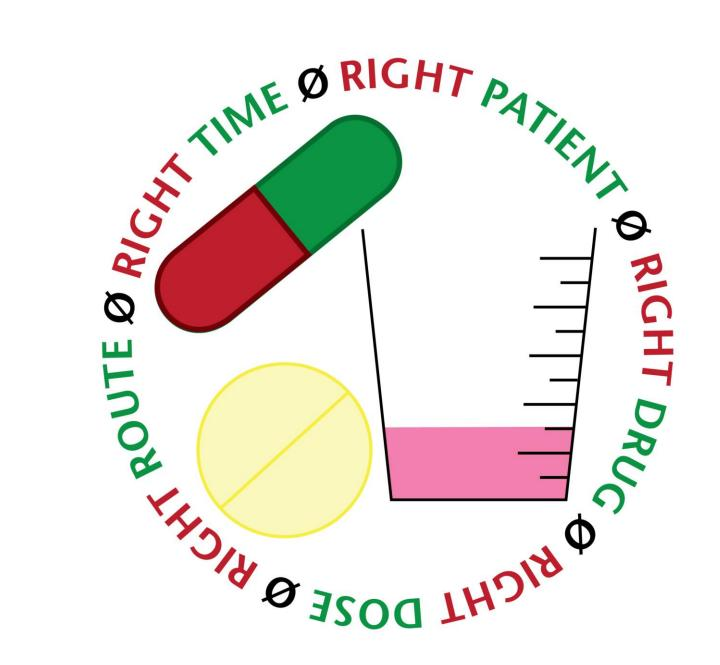


The 6 rights	Information
Patient	 William Jamison Bed 2 ID bracelet is 005012 July 10, 1965
Drug/medication	Paracetamol.
Dose	500 mg
Time	Three times a dayAfter meal
Route	Per oral
Documentation	Sign

Summary



The 6 rights	Information
Patient (at least 2 pieces of ID information)	Name, Date of birthID Band/braceletBed number
Drug/medication	Check the name on the label and order – spell out when necessary.
Dose	Check the name on the label and order
Time	ScheduleCondition: after or before meal
Route	Oral.Topical.Inhalants.Parenteral (injectable).
Documentation	Sign the Medication Administration Record



REMEMBER

- 1. Check and Recheck
- 2. When in doubt, consult the authority

TARGET

- 1. Zero Error
- 2. Patient Safety